

Units 1 and 2 available individually or combined

Units 1 - 2 Peerglow Estate Queensway, Ponders End, ENFIELD, EN3 4SB



Price Guide Price £375,000 to £750,000 subject to contract



Property Description

The property comprises 2 x two storey ('50/50') industrial / warehouse / workshop units with showroom space. They were converted around 1987 from a larger 1930s industrial warehouse. The most recent use of the units has been as ground floor warehouse with retail sales showroom for kitchen display at first floor. The units can operate either as a combined unit or completely independently of each other.

Unit 1 has a Gross Internal Area of 162.90 sq m (1,753 sq ft), and Unit 2 has a Gross Internal Area of 156.55 sq m (1,685 sq ft).

Each unit has loading and pedestrian access, with the loading door to Unit 2 being electric, and the loading door to Unit 1 being a metal concertina. The maximum floor to ceiling height at ground floor is approximately 3.3m and the first floor has a height to eaves of c. 2.1m.

The units have the exclusive right to use the forecourt which provides space to park a maximum of 5 cars / vans in total. Additionally, the property includes a further 5 car spaces alongside the eastern boundary of the estate.

- > Rarely available Freehold Industrial Units
- > Available individually or combined
- > Up to 10 parking spaces across forecourt and estate car park
- > Adjacent to Tesco Extra and 200m from Ponders End High Street
- > Excellent road and rail communications
- > 300m to Southbury Station (London Overground)

https://www.gilmartinley.co.uk/properties/for-sale/light-industrial/ponders-end/enfield/en3/30105

Property Investment and Development Consultants Commercial Estate Agents and Valuers Chartered Surveyors and Estate Managers Property Experts for North London

Gilmartin Ley 18 Compton Terrace, London N1 2UN Our ref: 30105



Accommodation

Gross Internal Area: 157 sq.m. (1,685 sq.ft.) to 319 sq.m. (3,438 sq.ft.)

Accommodation	Area sq.m.	Area sq.ft.	Description and comments
Unit 1	162.90	1,753	GIA
Unit 2	156.55	1,685	GIA

Property Location

The property is located within an established industrial area on the South side of Queensway. The unit is 200 metres from Ponders End High Street, where local occupiers include Tesco Extra, Post Office, Barclays as well as a number of convenience stores, restaurants, cafes and a variety of other independent retailers and businesses.

The property benefits from excellent road and rail communications. The Great Cambridge Road (A10) and Mollison Avenue (A1055) are located 750m (0.47 miles) and 1.22km (0.76 miles) west and east respectively. There is easy access to the M25, which is only 4.04km (2.5 miles) to the north and the A406 North Circular Road, which is only 3.71km (2.31 miles) to the south.

Southbury Rail Station (London Overground) is approximately 300 metres north-west with frequent southbound services into Seven Sisters London Underground Station (Victoria Line) and London Liverpool Street London Underground and Rail Station in 12 and 31 minutes respectively. Northbound services serve other areas including Cheshunt.

2017 Rateable Value	£22250.00
Estimated Rates Payable	£10680 per annum
Terms	Freehold for sale, individually or combinded, with full vacant possession
	We are in the processing of verifying that the properties are not elected for VAT but expect that they are not, in which case VAT will not be payable on the purchase price
Legal Fees:	Each party is to bear its own legal fees
Local Authority:	London borough of Enfield
Viewings:	By prior appointment with Gilmartin Ley, telephone 020 8882 0111
Further information at:	https:/www.gilmartinley.co.uk/properties/30105 Offer Requirements Document
Last Updated:	14 Apr 2023

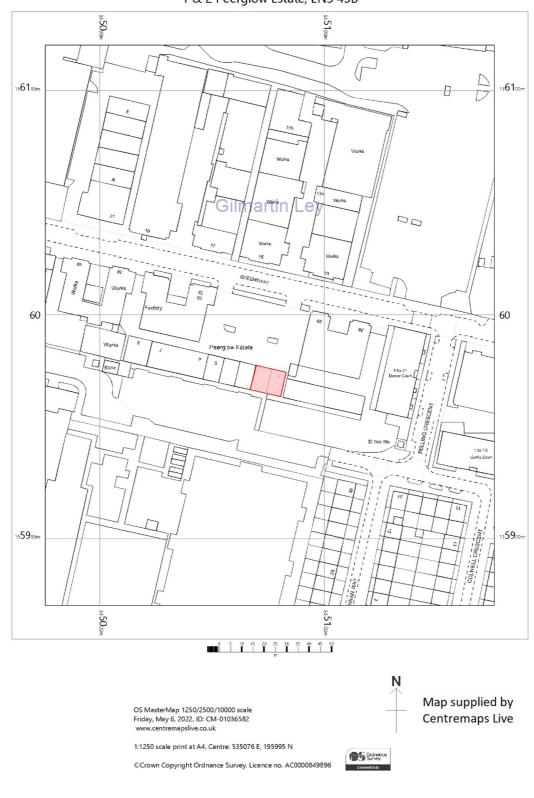
Gilmartin Ley for themselves and for the vendor / lessor of the property whose agent they are give notice that:

(1) these details are set out as a general outline only for the guidance of intended purchasers or lessees and do not constitute, not constitute part of, an offer or contract; (2) all descriptions, dimensions, reference to condition and necessary permissions for use and occupation, and other details are given without responsibility: any intending purchasers or lessees should not rely on them as statements or representations of fact but must satisfy themselves by inspection or otherwise as to the correctness of each of them; (3) no director or person in the employment of Gilmartin Ley has any authority to make or give any representation or warranty whatever in relation to any of the properties on this website; (4) we have not tested any of the services, such as heating, power supplies, lighting, fire or security alarms etc. serving any of the properties on this website and therefore are unable to confirm that they are in satisfactory working condition or comply with appropriate regulations; (5) all rentals and prices quoted are exclusive of VAT, unless otherwise stated. Gilmartin Ley is a trading name of Gilmartin Ley Limited, registered in England (registered number 2201161). The registered address for Gilmartin Ley Limited is 59c Station Road, Winchmore Hill, London N21 3NB.

https:/www.gilmartinley.co.uk/properties/for-sale/light-industrial/ponders-end/enfield/en3/30105		Our ref: 30105	
Property Investment and Development Consultants Commercial Estate Agents and Valuers	Gilmartin Ley	Tel:	+44 (0)20 8882 0111
Chartered Surveyors and Estate Managers	18 Compton Terrace,	Email: co	mms@gilmartinley.co.uk
Property Experts for North London	London N1 2UN	Website:	www.gilmartinley.co.uk



Units 1 and 2 available individually or combined



1 & 2 Peerglow Estate, EN3 4SB

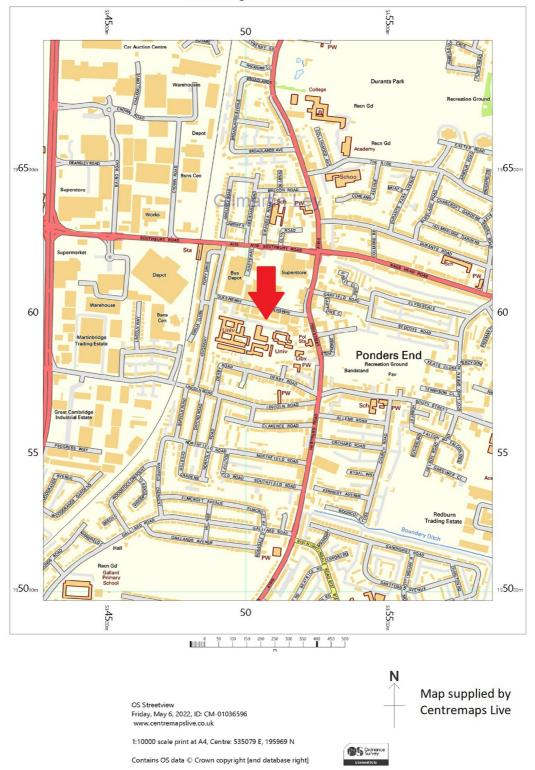
https://www.gilmartinley.co.uk/properties/for-sale/light-industrial/ponders-end/enfield/en3/30105

Property Investment and Development Consultants Commercial Estate Agents and Valuers Chartered Surveyors and Estate Managers Property Experts for North London

Gilmartin Ley 18 Compton Terrace, London N1 2UN Our ref: 30105



Units 1 and 2 available individually or combined



1 & 2 Peerglow Estate, EN3 4SB

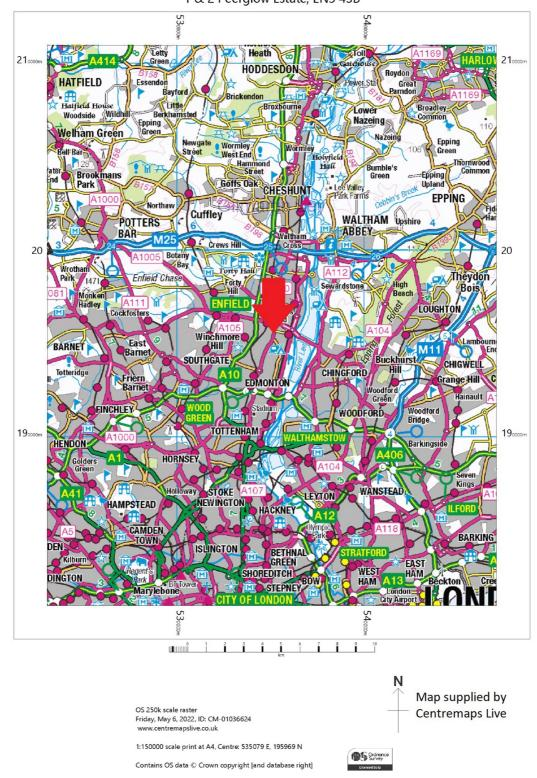
https://www.gilmartinley.co.uk/properties/for-sale/light-industrial/ponders-end/enfield/en3/30105

Property Investment and Development Consultants Commercial Estate Agents and Valuers Chartered Surveyors and Estate Managers Property Experts for North London

Gilmartin Ley 18 Compton Terrace, London N1 2UN Our ref: 30105



Units 1 and 2 available individually or combined



1 & 2 Peerglow Estate, EN3 4SB

https:/www.gilmartinley.co.uk/properties/for-sale/light-industrial/ponders-end/enfield/en3/30105

Property Investment and Development Consultants Commercial Estate Agents and Valuers Chartered Surveyors and Estate Managers Property Experts for North London

Gilmartin Ley 18 Compton Terrace, London N1 2UN Our ref: 30105



Units 1 and 2 available individually or combined






https://www.gilmartinley.co.uk/properties/for-sale/light-industrial/ponders-end/enfield/en3/30105

Property Investment and Development Consultants Commercial Estate Agents and Valuers Chartered Surveyors and Estate Managers Property Experts for North London

Gilmartin Ley 18 Compton Terrace, London N1 2UN Our ref: 30105



Units 1 and 2 available individually or combined





https://www.gilmartinley.co.uk/properties/for-sale/light-industrial/ponders-end/enfield/en3/30105

Property Investment and Development Consultants Commercial Estate Agents and Valuers Chartered Surveyors and Estate Managers Property Experts for North London

Gilmartin Ley 18 Compton Terrace, London N1 2UN Our ref: 30105



Units 1 and 2 available individually or combined





https://www.gilmartinley.co.uk/properties/for-sale/light-industrial/ponders-end/enfield/en3/30105

Property Investment and Development Consultants Commercial Estate Agents and Valuers Chartered Surveyors and Estate Managers Property Experts for North London

Gilmartin Ley 18 Compton Terrace, London N1 2UN Our ref: 30105



Units 1 and 2 available individually or combined





https://www.gilmartinley.co.uk/properties/for-sale/light-industrial/ponders-end/enfield/en3/30105

Property Investment and Development Consultants Commercial Estate Agents and Valuers Chartered Surveyors and Estate Managers Property Experts for North London

Gilmartin Ley 18 Compton Terrace, London N1 2UN Our ref: 30105



Units 1 and 2 available individually or combined





https://www.gilmartinley.co.uk/properties/for-sale/light-industrial/ponders-end/enfield/en3/30105

Property Investment and Development Consultants Commercial Estate Agents and Valuers Chartered Surveyors and Estate Managers Property Experts for North London

Gilmartin Ley 18 Compton Terrace, London N1 2UN Our ref: 30105