

Excellent Warehouse Unit To Let - Waltham Abbey EN9

Bowman House, Lea Road, Waltham Abbey WALTHAM ABBEY EN9 1AS



Online details

21838

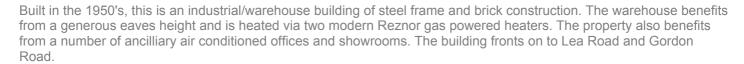
Area

Gross Internal Area: 1,058 sq.m. (11,391 sq.ft.)

Rent

Rent on application

Property Description



The property benefits from private parking along the Gordon Road frontage and additional parking for eleven cars in the secure car park on the east side of Lea Road.

- *5.0 metre eaves height
- *Forecourt yard plus 11 car parking spaces
- *Loading door (4.27 metres high, 3.82 metres wide)
- *Prominent position with dual road frontages
- *Junction 25 of the M25 Motorway is circa 1.25 miles to the west





Excellent Warehouse Unit To Let - Waltham Abbey EN9

Accommodation	Area sq.m.	Area sq.ft.	Status
Warehouse	691.17sq.m.	7439sq.ft.	
Mezzanine Storage	259.56sq.m.	2793sq.ft.	
Offices/Showroom	107.60sq.m.	1158sq.ft.	

Property Location

The property is located on the west side of Lea Road on the south corner of Gordon Road, off Eleanor Cross Road (A121) in an industrial area to the western side of Waltham Abbey, immediately adjacent to Waltham Cross.

Waltham Cross has become established as a prime Greater London industrial and warehouse locations due to its position adjacent to the intersection of the M25 motorway (Junction 25), with the M10, one of North London's main arterial routes.

Waltham Cross is located 18 miles north of central London, 15 miles east of Hemel Hempstead and 7 miles south-west of Harlow. The road communications are outstanding and from the adjacent junction 25 of the M25 motorway, the M11 can be accessed within 8 miles, the A1(M) within 10 miles and the M1 within 17 miles.

Waltham Cross Railway Station is only 0.5 miles from the subject property and provides frequent rail services to London (Liverpool Street), with a fastest journey time of 28 minutes. Stansted Airport is located 15 miles to the north via the M11 motorway.

2010 Rateable Value £46500.00

Estimated Rates Payable £20134 per annum

Service Charge p.a. tbc

Premium Nil

Terms New full repairing and insuring lease on flexible terms to be agreed.

Legal Fees: Both parties' legal fees borne by incoming tenant

Local Authority: London Borough of Broxbourne

Viewings: By prior appointment with Gilmartin Ley, telephone 020 8882 0111

Last Updated: 07 May 2013

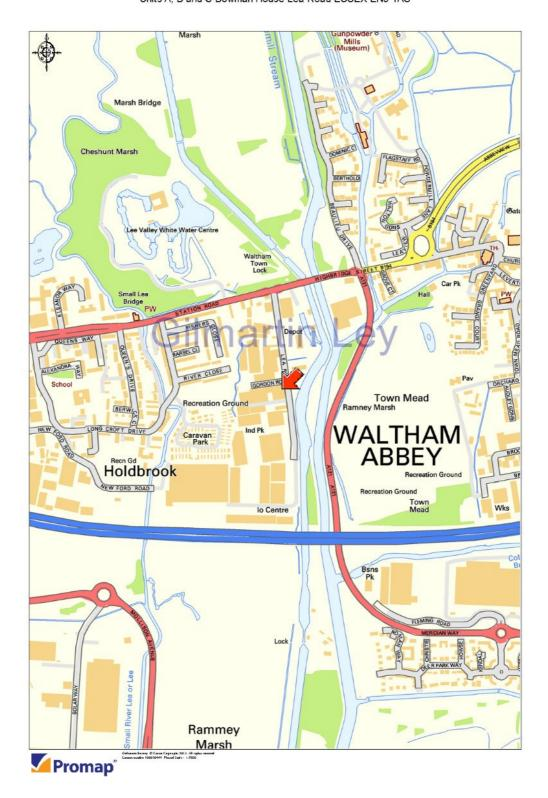
Gilmartin Ley for themselves and for the vendor / lessor of the property whose agent they are give notice that:

(1) these details are set out as a general outline only for the guidance of intended purchasers or lessees and do not constitute, not constitute part of, an offer or contract; (2) all descriptions, dimensions, reference to condition and necessary permissions for use and occupation, and other details are given without responsibility: any intending purchasers or lessees should not rely on them as statements or representations of fact but must satisfy themselves by inspection or otherwise as to the correctness of each of them; (3) no director or person in the employment of Gilmartin Ley has any authority to make or give any representation or warranty whatever in relation to any of the properties on this website; (4) we have not tested any of the services, such as heating, power supplies, lighting, fire or security alarms etc. serving any of the properties on this website and therefore are unable to confirm that they are in satisfactory working condition or comply with appropriate regulations; (5) all rentals and prices quoted are exclusive of VAT, unless otherwise stated.



Excellent Warehouse Unit To Let - WalthamAbbey EN9

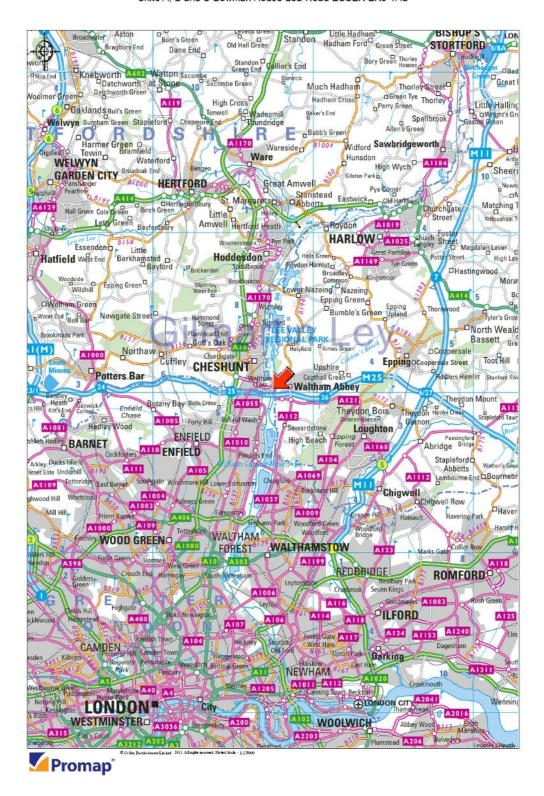
Units A, B and C Bowman House Lea Road ESSEX EN9 1AS





Excellent Warehouse Unit To Let - Waltham Abbey EN9

Units A, B and C Bowman House Lea Road ESSEX EN9 1AS





Excellent Warehouse Unit To Let - Waltham Abbey EN9

