

Circa 68,000 sq.ft of built space - Vacant Possession

### 8 Eley Road Eley Estate, Edmonton, LONDON, N18 3DB



#### Area

Site Area: 9,842 sq.m. (105,938 sq.ft.)

### **Price**

£3,900,000 subject to contract



### **Property Description**

The property comprises a complex of industrial factories, warehouses, offices and enclosures on a level site of about 0.97 hectares (2.4 acres) (0.97 ha). There are four main buildings and a number of smaller buildings erected between the 1930s and 1980s providing a total Gross Internal Area of approximately 6,304 sq.m (67,856 sq.ft) used for the manufacture of industrial lubricants. Each of the buildings are detached and built predominantly around two main open areas, which are used for parking, open storage, loading & access and courtyard garden/amenity area. Access to the site is via three points, two of which are located at the south east corner and south west corners of the site on Eley Road. The third access point is at the north east corner of the site, accessed via a right of way over the land hatched brown on the site plan. In addition to substantial areas of hardstanding for open storage, there is on-site parking for approximately 40 to 50 vehicles.

### **BUILDING 1**

A two-storey structure built in the 1980s providing workshop/storage space on the ground floor, with a ceiling height of 4.26 m (14 ft) and offices & stores on the first floor, with eaves height of 2.84 m (9.3 ft) at the lowest point and a maximum height of 3.66 m (12 ft). Approximately half of the first floor is fitted out as offices, benefitting from double glazing but otherwise finished to a basic standard and the remainder is clear storage space served by a 1000 kg goods lift.

Building 1 is constructed of a concrete portal frame with cavity and block external cladding, and profiled metal sheeting, under a ridged and pitched roof covered with insulated profile metal sheeting, which is partly glazed. The ground floor surface is concrete and finished to a good standard; the first floor is solid concrete. Loading is via a number of metal roller shutters and concertina loading doors.

### **BUILDING 2**

A single storey 1950s built industrial/factory building with 1980s constructed standard offices at mezzanine level. The building has an eaves height of 4.35 m (14.27 ft) rising to an apex of 6.43 m (21 ft).

Building 2 is constructed of a reinforced concrete frame with cavity work and a brick outer leaf, with metal cladding at high level. The roof is triple ridged and pitched, clad with insulated profile metal sheets and partially glazed. Loading is via a number of metal roller shutters and concertina loading doors. The floor is concrete and finished to a good standard.

 $\underline{\ \ } http://www.gilmartinley.co.uk/properties/for-sale/general-industrial-b2/Edmonton/London/N18/19395$ 

Our ref: 19395



Circa 68,000 sq.ft of built space - Vacant Possession

### **BUILDING 3**

A 1930s built warehouse, with eaves height of 5.5 m (18 ft). and a post war two storey addition.

Building 3 is constructed in solid fletton brickwork between a steel frame, supporting a ridged and pitched roof clad in corrugated asbestos, partially glazed, and supported on light steel trusses. The floor is concrete. The first floor office extension is built in brickwork with walls clad in metal sheeting, under a flat roof. The floor is understood to be of steelwork with timber over-lay. Loading is via a number of roller shutter doors. The offices are self-contained, with a secondary access from an external staircase.

#### **BUILDING 4**

A two storey 1960s built office building with a single storey extension, providing a combination of open plan & cellular offices with kitchen and toilet facilites. There is a suspended ceiling. Windows are single glazed metal-framed casements.

#### **BUILDING 5**

A single storey building constructed in the 1960s providing laboratory, store, office and toilet facilities. There is a suspended ceiling. Windows are single glazed metal-framed casements.

### **BUILDING 6**

A single storey store built in the 1930s with no natural light. Eaves height is 4.51 m (14.8 ft) rising to 5.48 m (18 ft). Loading is via a single sliding loading door..

### **BUILDING 7**

A collection of six separate mill enclosure/store buildings; with ceiling heights ranging from 4.06 m (13.32 ft) to 5.04 m (16.54 ft).

### **SERVICES & AMENITIES**

There is space heating to each building, either from gas-fired boilers serving wall mounted radiators, or from ceiling mounted radiator panels served by hot water pipes, or warm air blowers. There is 3-phase power from a sub-station on site, which is supplemented by two stand-by generators providing 425 kva. We understand that all services were renewed within the last 25 years.

- > Site area 2.43 acres
- > Built space with a gross internal area of 67,856 sq.ft (6,304 sq.m.)
- > Suitable for a variety of uses subject to planning
- > There is 3-phase power from an on-site sub-station and two stand-by generators providing 425 kva
- > Three separate vehicular access points, each 6.93 m (23 ft), 11.76 m (39 ft) and 18.57 m (61 ft) in width respectively.
- > Less than 0.25 miles from the Meridian Water regeneration site (5,000 homes & 3,000 new jobs)
- > Exceptional connectivity to main road networks
- > Angel Road Railway Station less than 0.25 miles

http://www.gilmartinley.co.uk/properties/for-sale/general-industrial-b2/Edmonton/London/N18/19395

Tel: +44 (0)20 8882 0111

Fax: +44 (0)20 3137 9053

Twitter: @gilmartinley

Email: agency | @gilmartinley.co.uk



Circa 68,000 sq.ft of built space - Vacant Possession

> B2 planning use, which allows change of use to	Class B1 and can therefore be used for offices, R & D and light industry
without the need for additional planning consent	



Circa 68,000 sq.ft of built space - Vacant Possession

Accommodation	Area sq.m.	Area sq.ft.	Comments
Building 1	1248.37	13437	Ground floor warehouse
Building 1	1248.37	13437	First floor warehouse / office
Building 2	1692.72	18220	Ground floor factory
Building 2	111.60	1201	First floor offices
Building 3	578.59	6227	Ground floor warehouse
Building 3	158.07	1701	First floor workshop / offices
Building 4	281.31	3027	Ground floor laboratory and offices
Building 4	199.93	2152	First floor laboratory and storage
Building 5	325.79	3506	Laboratory
Building 6	140.69	1514	Warehouse
Building 7	318.39	3427	Comprises three separate mill enclosures and three storage buildings

### **Property Location**

The premises are situated at the junction between Eley Road and Kynoch Road within the well established, Eley Industrial Estate in Edmonton, which forms part of the larger Lea Valley Industrial Area in the primary commercial area of the London Borough of Enfield.

The Eley Estate is situated off the north side of the North Circular Road (A406) at Edmonton and immediately east of the junction of Meridian Way (A1055). It is an industrial and trading complex built in the inter-War period, which has seen some significant post-war developments; including a number of new warehouse/industrial developments and a retail warehouse element at the southern end of the estate.

The A1055 extends between Tottenham Hale and the M25 Motorway (Junction 25) via Bullsmoor Lane approximately 3.5 miles to the north. The M11 Motorway (Junction 4) is accessed via the North Circular Road (A406) approximately 3 miles to the east.

Rail links are provided by Angel Road Railway Station, which is within 5 minutes walking distance of The Estate, which provides regular services (25 minutes travel time) to London Liverpool Street. London Underground (Victoria Line) can be accessed at the nearby Tottenham Hale Station, which provides quick access to the West End with an estimated travel time of 20 minutes.

London City Airport is approximately 8.5 miles distant.

The Eley Estate comprises a variety of industrial, leisure, retail amongst other categories of property, which further vary in terms of size, age and character. Amongst others, occupiers on the estate include Coca Cola, Access Self Storage and Team-Sport Indoor Karting.

**2010 Rateable Value** £260000.00

Estimated Rates Payable £112580 per annum

Service Charge p.a. N/A

**Terms** Freehold for sale with vacant possession

**Legal Fees:** Each party bears own legal fees

Local Authority: London Borough of Enfield

http://www.gilmartinley.co.uk/properties/for-sale/general-industrial-b2/Edmonton/London/N18/19395

Our ref: 19395
Tel: +44 (0)20 8882 0111

Fax: +44 (0)20 3137 9053 Email: agency | @gilmartinley.co.uk

Twitter: @gilmartinley



Circa 68,000 sq.ft of built space - Vacant Possession

Viewings: By prior appointment with Gilmartin Ley, telephone 020 8882 0111

**Further information at:** http://www.gilmartinlev.co.uk/properties/19395

> Contamination Report (Phase 2) Contamination Report (Phase 1)

Asbestos Report

Energy Performance Certificate - Building 3 Energy Performance Certificate - Building 4 Energy Performance Certificate - Building 5 Energy Performance Certificate - Building 6 Energy Performance Certificate - Mill enclosure A Energy Performance Certificate - Mill enclosure B Energy Performance Certificate - Mill enclosure C

Energy Performance Certificate - Building 2 Energy Performance Certificate - Building 1 Meridian Water Regeneration Synopsis

Last Updated: 23 Aug 2014

Gilmartin Ley for themselves and for the vendor / lessor of the property whose agent they are give notice that:

(1) these details are set out as a general outline only for the guidance of intended purchasers or lessees and do not constitute, not constitute part of, an offer or contract; (2) all descriptions, dimensions, reference to condition and necessary permissions for use and occupation, and other details are given without responsibility. any intending purchasers or lessees should not rely on them as statements or representations of fact but must satisfy themselves by inspection or otherwise as to the correctness of each of them; (3) no director or person in the employment of Gilmartin Ley has any authority to make or give any representation or warranty whatever in relation to any of the properties on this website; (4) we have not tested any of the services, such as heating, power supplies, lighting, fire or security alarms etc. serving any of the properties on this website and therefore are unable to confirm that they are in satisfactory working condition or comply with appropriate regulations; (5) all rentals and prices quoted are exclusive of VAT, unless otherwise stated.

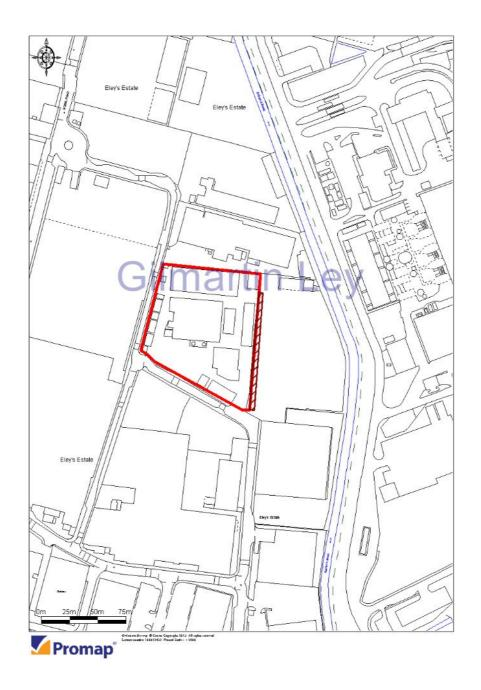
Fax: +44 (0)20 3137 9053 Email: agency | @gilmartinley.co.uk

Twitter: @gilmartinley



Circa 68,000 sq.ft of built space - Vacant Possession

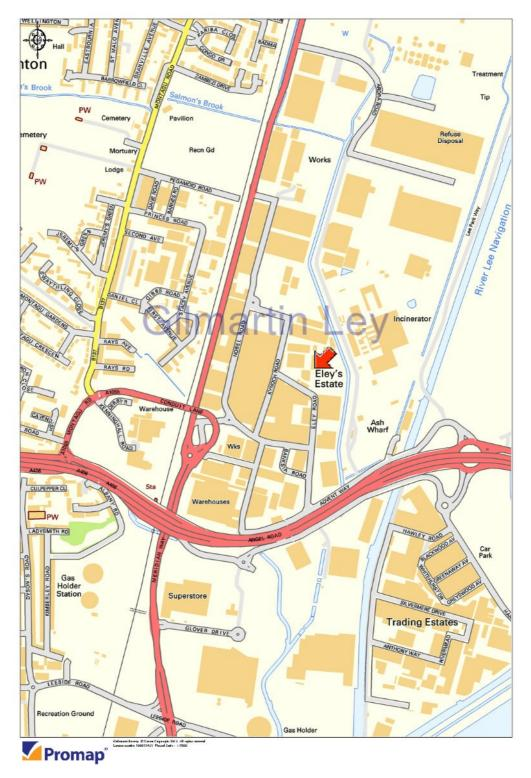
### 8 Eley Road, Eley Estate, London N18 3BD





Circa 68,000 sq.ft of built space - Vacant Possession

### 8 Eley Road, Eley Estate, Edmonton, London N18 3BD



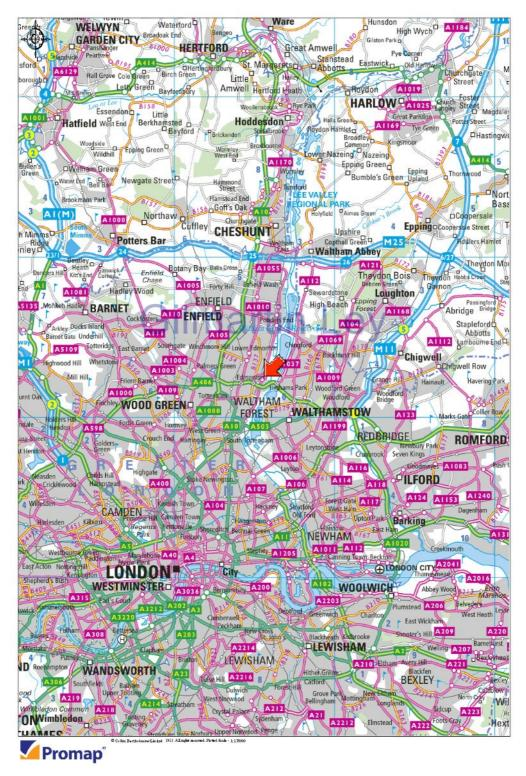
http://www.gilmartinley.co.uk/properties/for-sale/general-industrial-b2/Edmonton/London/N18/19395

Our ref: 19395



Circa 68,000 sq.ft of built space - Vacant Possession

### 8 Eley Road, Eley Estate, Edmonton, London N18 3BD



http://www.gilmartinley.co.uk/properties/for-sale/general-industrial-b2/Edmonton/London/N18/19395

Our ref: 19395



Circa 68,000 sq.ft of built space - Vacant Possession







Circa 68,000 sq.ft of built space - Vacant Possession







Circa 68,000 sq.ft of built space - Vacant Possession







Circa 68,000 sq.ft of built space - Vacant Possession







Circa 68,000 sq.ft of built space - Vacant Possession

